

An exclusively private cul de sac development of 2-4 bedroom contemporary homes, arranged around a landscaped green



SWINDON

Swindon is a diverse, modern town surrounded by idyllic rolling countryside. It is easily accessible, located within half an hour's drive from Bath, Oxford and Bristol.

There is something for everyone in Swindon. Major attractions, such as the Steam Museum and it's renowned Designer Outlet, attract visitors from afar. The town's arts scene is thriving, with venues such as the Wyvern Theatre, Art Gallery and Arts Centre. The town centre is fully pedestrianised, offering a wide range of shops and cafes while the old town is the cultural centre offering a wide range of restaurants, bars and clubs.

For those who enjoy the outdoors, there are a number of stunning parks and nature reserves to visit. Coate Water is a Country Park situated around a huge reservoir. It boasts a huge variety of facilities, including a splash park, play area for children, nature reserve, café, golf and barbecue hire. The historic estate, Lydiard Park, is yet another breathtaking location. Set in 260 acres of parkland, it has a play area, cafe and tea rooms, an open air theatre, live music, events, education programmes and much more, making it a perfect place for a family day out.





Steam Museum



Coate Water Park







Swindon Town Centre

STRATTON VILLAS ON YOUR DOORSTEP...

Located just around the corner from Stratton Villas is Greenbridge Retail and Leisure Park, which provides a range of shops, restaurants, an IMAX cinema and a Fitness and well-being gym. There is a local supermarket and a vast array of Primary and Senior Schools all close to hand.

As such Stratton Villas is ideal for both families and couples looking for both leisure activities on the doorstep and easy commuting access.





Greenbridge Retail and Leisure Park









Swindon Town Football Club Swindon designer Outlet



THE KINGSTON

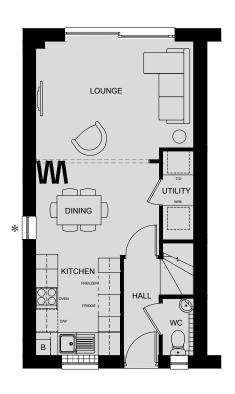
A Contemporary 4 Bedroom Semi-Detached Home

With kitchen/dining and utility room, solid Bi-fold doors allow open plan living into the lounge when desired, large patio doors lead out of the lounge into a private garden.

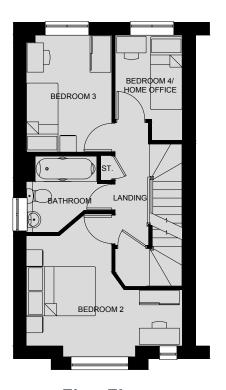
The entire top floor is dedicated to the main bedroom suite with open gallery handrail. There is a large shower in the en-suite and walk in dressing room

Three further bedrooms or home office and bathroom.

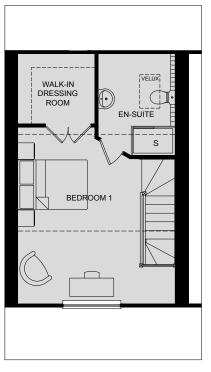








First Floor



Second Floor

Ground Floor

Kitchen/Dining (inc kitchen units max) 3.35m (max) X 5.25m (max) (10'11" X 17'2")

Lounge

4.30m (max) X 3.23m (max) (14'1" X 10'7")

First Floor

Bedroom 2

4.30m (max) X 3.04m (14'1" X 9'11")

Bedroom 3

3.28m (max) X 2.34m (max) (10'9'' X 7'8'')

Bedroom 4/Home Office

2.89m (max) X 1.85m (max) (9'5" X 6'0")

Second Floor

Bedroom I

4.30m (max) X 4.82m (max) (14'1" X 15'9")

THE BEAUFORT

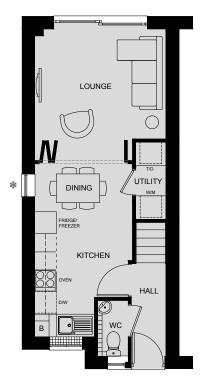
A Contemporary 3 Bedroom Semi-Detached Home

With kitchen/dining and utility room, solid Bi-fold doors allow open plan living into the lounge when desired, large patio doors lead out of the lounge into a private garden.

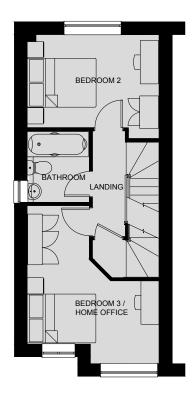
The entire top floor is dedicated to the main bedroom suite with open gallery handrail. There is a large shower in the en-suite and walk in dressing room.

Two further double bedrooms or home office and bathroom.

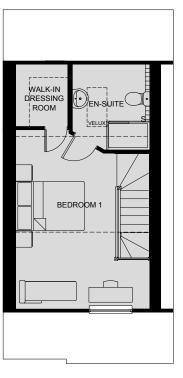








First Floor



Second Floor

Ground Floor

Kitchen/Dining (inc kitchen units max) 2.7 Im (max) \times 4.8 Im (max) (8'10" \times 15'9")

Lounge

3.65m (max) X 3.65m (max) (11'11" X 11'11")

First Floor

Bedroom 2

3.65m (max) X 2.58m (II'II'' X 8'5'')

Bedroom 3/Home Office

3.65m (max) X 3.82m (11'11" X 12'6")

Second Floor

Bedroom I

3.65m (max) X 4.97m (max) (11'11" X 16'3")

STRATTON APARTMENTS

Stratton Apartments, Plots 25, 26, 27, 27B, 28, 28B

A 2 bedroom apartment - 2 double bedrooms, 2 bathrooms and dressing room. Allocated parking.

Stratton Penthouse, Plot 29

- A 2 bedroom apartment occupying the entire top floor
- 2 double bedrooms, bathroom and en-suite.
- 2 allocated parking spaces.

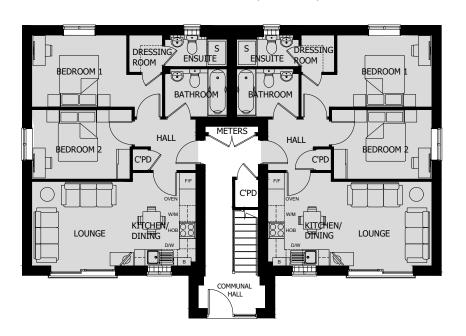


Ground (Plots 25 & 26), First Floor (Plots 27 & 28) and Second Floor (27B & 28B)

Lounge/Kitchen 3.42m (max) X 6.00m (inc kitchen units max) (11'2" X 19'8")

Bedroom I 2.65m X 3.68m (8'8'' X 12'1'')

Bedroom 2 2.56m × 3.68m (8'4" × 12'1")

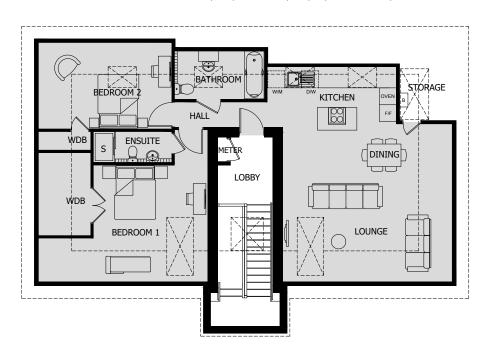


Penthouse Plot 29 - Third Floor

Lounge/Kitchen/Dining 7.63m (inc kitchen units max) X 6.01m (25'0" X 19'18")

Bedroom I 4.14m (max) X 6.01m (max) (13'6" X 19'8")

Bedroom 2 3.07m (max) X 4.73m (max) (10'0" X 15'6")



AREA MAP

LOCAL MAP - SN1 2PR







Stratton Villas Stratton Road

Swindon SNI 2PR

07944 510997

Location

Greenbridge Retail and Leisure Park **IMAX** Cinema Swindon Town Football Club Swindon Rugby Football Club Swindon Museum and Art Gallery Swindon Town Centre Swindon Designer Outlet Steam Museum

Distance

Lydiard Park 6 minute walk Coate Water and Country Park 8 minute walk 17 minute walk Oxford 20 minute walk Bath 1.7 miles Cheltenham 2.2 miles Bristol 2.7 miles London 2.8 miles

Location

Distance

5.5 miles 3.3 miles 30 miles 38 miles 31 miles 41 miles 80 miles

New Dawn

The White House

Newdawn Place Cheltenham GL51 0FR 01242 233510

strattonvillas@newdawnhomes.co.uk www.newdawnhomes.co.uk

The Illustrations, Computer Generated Images, Photographs and plans are for guidance only. In order to make each home individual each housetype may be built in a range of elevational finishes using a variety of materials, window positions may vary on each plot. Landscaping shown is mature to give an overall impression. Dimensions, kitchen and bathroom layouts are for guidance purposes only and will vary according to final supplier's alterations. Specification can be changed or altered at any time without notice. Although every care has been taken to ensure accuracy of all information in this brochure, the contents do not form part of or constitute any representation, warranty or part of any contract.